

21.3 New Feature Review November 2021

Reminder: BearBuy Unavailable

Jaggaer 21.3 Release will be promoted to our BearBuy production environment the weekend of **November 12**th and there will be associated downtime.

BearBuy production downtime will take place between **Friday**, **November 12**th, **at 6 p.m. through Sunday**, **November 14**th, **at 9 a.m.** to upgrade from release version 21.2 to 21.3.

What to expect during the outage:

- BearBuy will not be available
- Please complete all BearBuy requests prior to the outage
- BearBuy will be available on Monday, November 15.



New Enhancement Features in this Release

The **JAGGAER 21.3** update includes more improvements to streamline, simplify, and modernize the user interface with an update to the **Approvals** page.

The **21.3** updates to **Approvals** feature a new, modern interface and updates to the layout including changes to the **Quick View**, **Assign**, **Approve** and **Attachment** icons. The drop-down **Actions** menu has been replaced with a pop-up window that opens when one or more documents are selected.



21.3 Updates - Enhanced Approvals Page

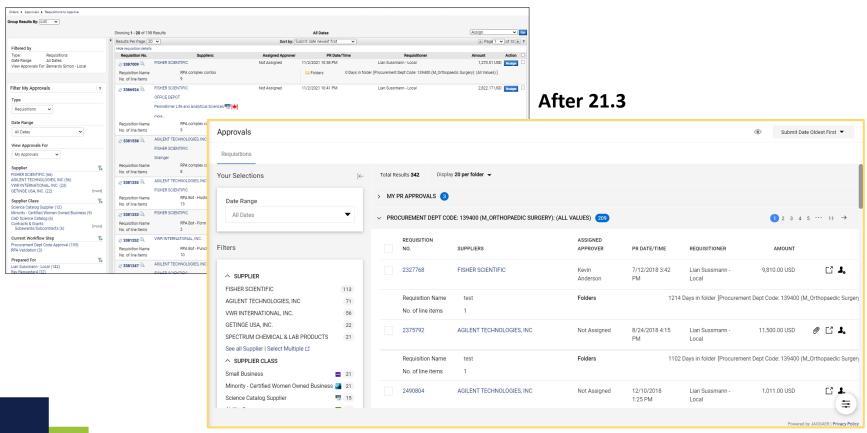
- New Experience View: Layout and button updates
 - **New Tabs** across the top of each page
 - Replaces the Type filter: Easier way to access documents waiting to be approved
 - Your Selections replaces the Filtered by menu name
 - **Filters** replaces *Filter My Approvals*
 - Updated icon to expand and collapse the left filters sidebar
 - Updated icons for Quick View, Assign, and Attachments
- New Actions Pop-Up Window that opens when one or more documents are selected
 - Replaces the drop-down Action Menu



21.3 Enhanced Approvals Page – New Experience View

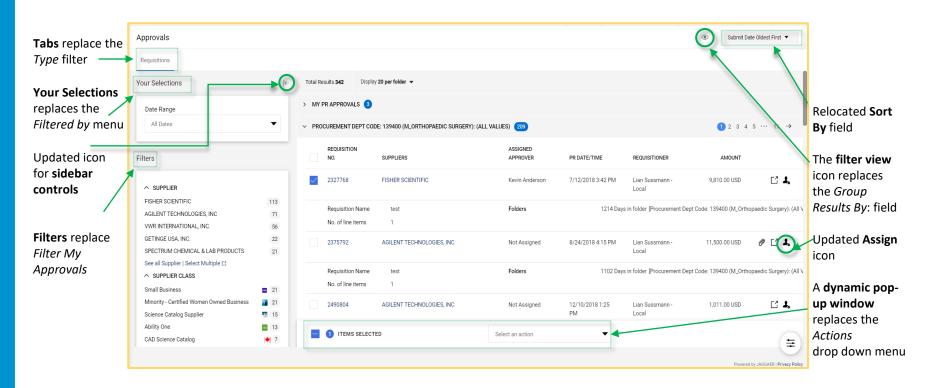
The **Approvals** page has been updated to a streamlined, modernized user experience introduced in other areas of the system in a prior release.

Before 21.3





21.3 Enhanced Approvals Page – Overview



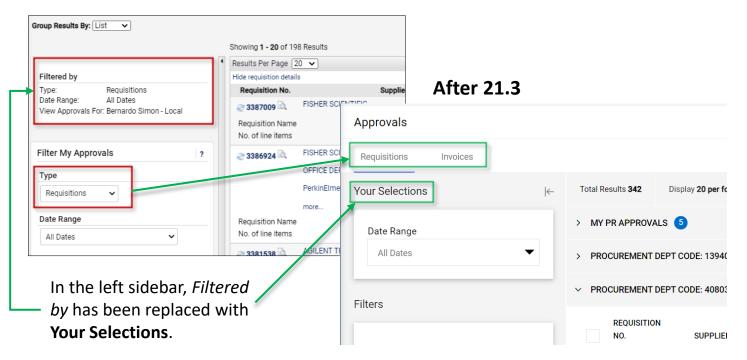
- Click the quick view icon an item to view a printer-friendly version of a document.
- If an attachments icon is displayed, users can click the icon to open the Attachments tab of a document.



21.3 Enhanced Approvals Page – Tabs*

The **Type** filter in the left menu of Approval pages has been replaced with **Tabs** across top of the page.

Before 21.3



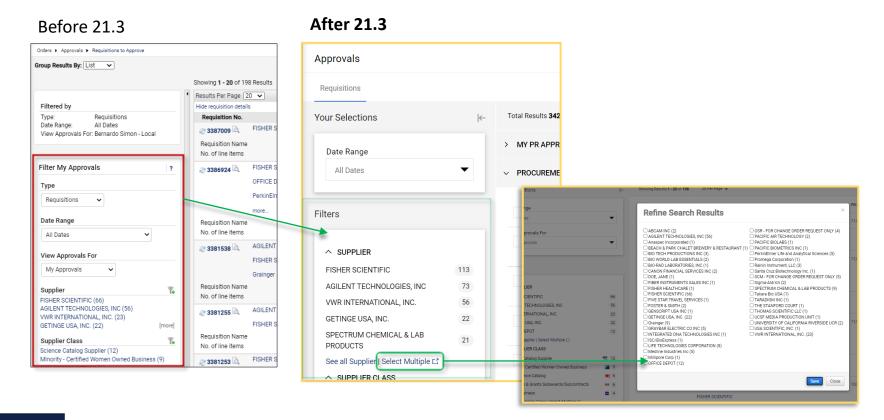
*Visibility to document tabs dependent on BearBuy assigned role(s)





21.3 Enhanced Approvals Page – Filters

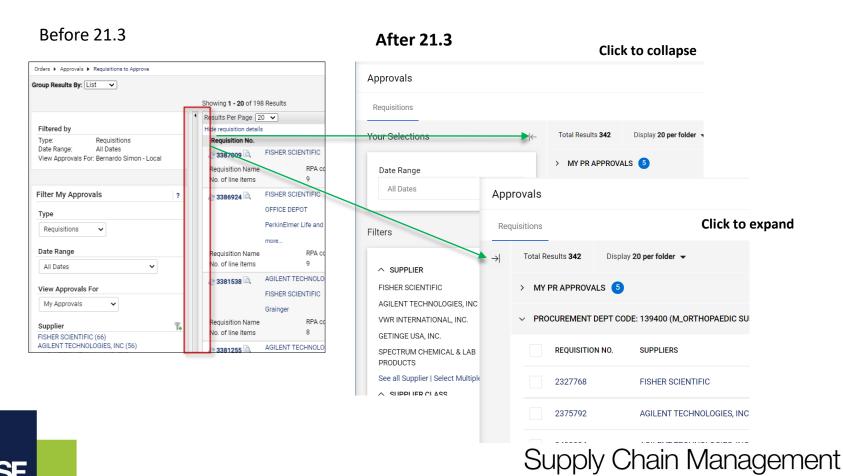
In the left sidebar menu, *Filter My Approvals* has been replaced with **Filters**. Click the **Select Multiple** link to view additional filter selections in a pop-up window.





21.3 Enhanced Approvals Page – Sidebar Controls

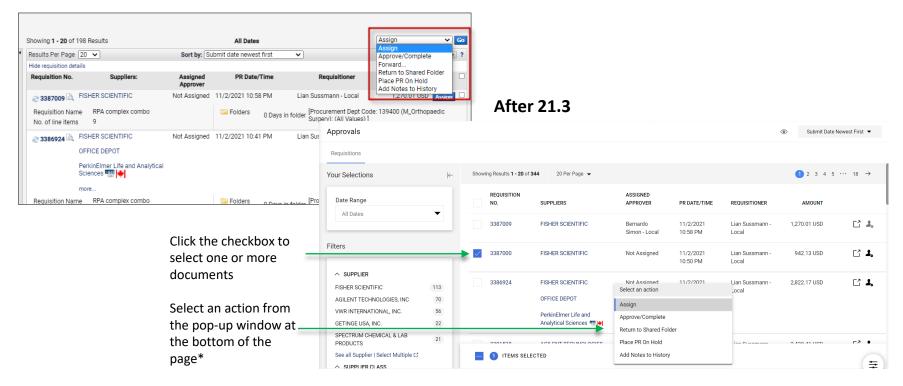
The sidebar controls have been updated. Click the icon to expand \rightarrow 1 or collapse \vdash 6 the left menu.



21.3 Enhanced Approvals Page – Actions

The drop-down Actions menu has been replaced with a **pop-up window** that opens when one or more documents are selected.

Before 21.3

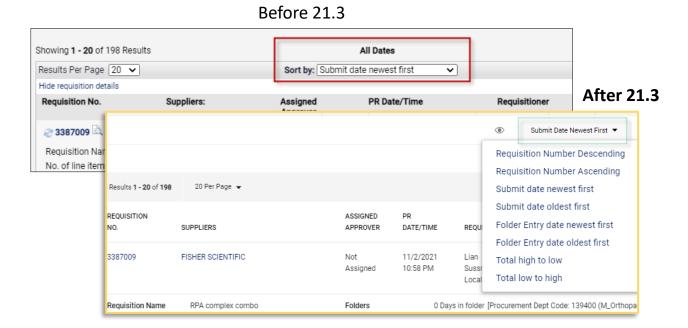


*Before approving a requisition, carefully review the requisition for accuracy and compliance.



21.3 Enhanced Approvals Page – Sort By:

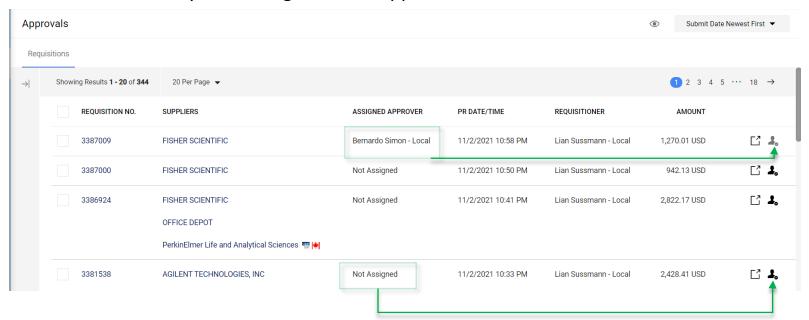
The **Sort by**: field has moved to the top right corner of the page.



UCcr

21.3 Enhanced Approvals Page – Assign Icon

Click the assign icon $\frac{1}{2}$ to assign a document to an approver. If the icon is gray $\frac{1}{2}$, the document has already been assigned to an approver.



Browser Requirements

BearBuy is **only** supported on the following browsers and versions*:

Internet Explorer (IE) 11

Firefox - latest version

Chrome - latest version

Safari - latest version

*Pop-up blockers must be disabled



Resources

BearBuy Training Materials: https://supplychain.ucsf.edu/bearbuy-training

BearBuy System Requirements: https://supplychain.ucsf.edu/bearbuy-training#System%20Requirements

Additional Questions

For BearBuy support, contact the IT Service Desk at (415) 514-4100 (Option 2) or appsupport@ucsf.edu between 8a.m. - 5p.m.





Thank you!